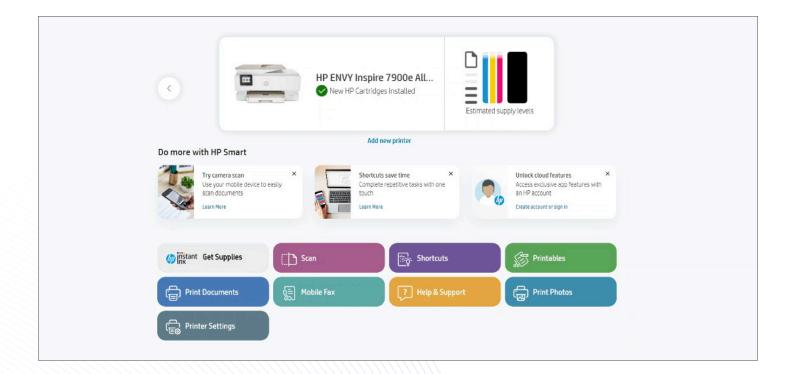


July 2024

HP App: The Best and Easiest-to-Use Print App¹



Objective

Commissioned by HP Inc. to evaluate the HP print app against other top OEM print apps, Keypoint Intelligence considered a variety of key criteria to access each print app's compatibility for a majority of printers and copiers for home and office use. The competitive set for this study consisted of the Brother Mobile Connect app, the Epson Smart Panel app, and the Canon Print Inkjet/Selphy app. The testing parameters considered Apple mobile, Android mobile, and Windows desktop.

¹Compared to OEM printing apps for the majority of top-selling, network-capable inkjet/laser printers and all-in-ones for the home and office, priced ≤\$450 USD. Printers selected by market share as reported by IDC Quarterly Hardcopy Peripherals Tracker - Final Historical CYQ1 2024. Claim based on research of printer manufacturer's print apps and Keypoint Intelligence hands-on testing and study commissioned by HP, July 2024. For details, please see: keypointintelligence.com/HPapp



Background

Today, it's common to manage business and personal tasks on multiple devices, whether at a company office, a home office, or away from work. Regardless of the device used, it is important that printing and scanning in every capacity remains easily accessible. Print remains an essential part of daily life for both work and personal tasks. With the rise of virtual technology, it's crucial that the tools we use are user-friendly while maintaining full functionality. To keep pace with user's printing and scanning needs, it is essential to have access to a feature-rich app that is easy to use across a spectrum of devices, operating systems, and user abilities.

Methodology

Keypoint Intelligence technicians downloaded the most recent versions of each OEM print app available for iOS, Android, and Windows, platforms to be tested across their respective devices. The HP print app, Brother Mobile Connect app, Canon PRINT Inkjet/Selphy app, and Epson Smart Panel app were tested using the HP Envy Inspire 7955e, Brother MFC-J1170, Canon PIXMA TR7020, and Epson Expression Photo XP-8700.

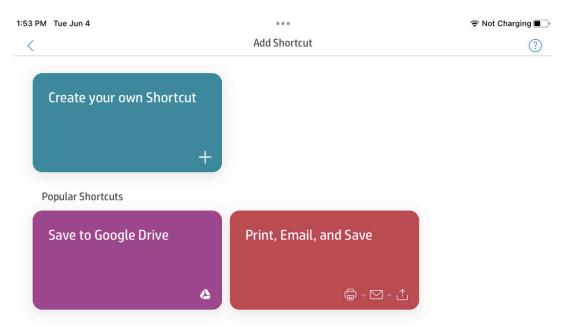
Keypoint Intelligence analysts noted available steps, functions, and options the apps offered during installation, as well as key processes like print, scan, fax, copy, and photo editing, paying special attention to the usability of each app and how intuitively the workflows progressed. The ability to customize was detailed as analysts explored each workflow, as were any errors or hindrances experienced. Prompts or shortcuts to access connectors to file sync-and-share sites like Dropbox, or social media sites such as Facebook, were recorded. Lastly, analysts examined the ability of the apps to provide users with remote feedback and device status alerts for a variety of scenarios.

Findings

The HP print app has many advantages across each tested platform. The UI employs a convenient tile format, allowing users to streamline and focus on their most used processes, as well as engage with enhancements such as the ability to send a secure fax via the app, or produce creative projects. This encapsulates the home office experience: The same device may be used for technical business presentations, simple documents to review, and creative processes that may or may not be tied to the business. The HP print app is designed with the user in mind. Users can customize the app to fit their needs by selecting and rearranging the functions on the screen. They can also quickly access the functions they use most, so they can get things done faster. The other apps have static menus, meaning users must navigate to perform tasks via submenus to change settings or view vital statistics. That said, the Epson Smart Panel app does enable you to customize the home screen. The HP print app offers a greater variety of help and support options than competitors, including detailed articles on functionality, a live chat tool, and in-depth product assistance.

Scan features of the HP print app are far more powerful than the competitors, providing selections both before and after the scan takes place. The HP print app also offers the most remote feedback to the user, not only providing at-a-glance consumable status levels on the home screen but also quick and accurate feedback on firmware status, paper levels, offline status, open doors, and more.





CAPTION: Shortcuts Home Screen on the HP Print App

One thing that helps make the HP print app the easiest to use is HP Shortcuts. This function allows users to save unique workflows as one-touch buttons, so they can automate tasks like scanning an expense report, printing a copy for their records, and emailing a copy to finance. The Epson Smart Panel app sports a preset copy function, but none match the standard of functionality from HP's offering, thus giving HP the edge by allowing the use of Shortcuts functionality to program unique job types across each available mobile or desktop platform.

Another advantage of the HP print app is how it works with HP+, a free upgrade that elevates the users' print experience. With HP+ activation, customers get advanced features in the HP print app, receive an extra year of warranty, and enjoy other benefits, including a 3-month Instant Ink subscription. After this three-month period, a monthly fee will be charged automatically for Instant Ink unless cancelled. So long as the HP print app is used to send the job to the machine, with Bluetooth functionality enabled on the chosen device, users will be able to release the job as they approach the printer. SMB environments specifically benefit from this secure printing solution, without the need for additional software. This is a feature the competing apps do not support. Private Pickup also poses excellent value for consumer print environments, as an enterprise-level secure print solution is included with the HP print app and HP+ eligible printers.

When accessed from Windows and iOS, the HP print app still outperforms the competing apps in available features, customization, and usability. Both the Windows and iOS editions of the HP print app mirror the performance of its Android counterpart, with an intuitive visual interface. The ease-of-use associated with the interface means users will be familiar with processes and will not need to recalibrate between devices. HP print app maintains a rich feature set without involving additional programs or drivers. Installation for the application was simple, the app connected to the HP device guickly and no errors occurred throughout the process.



There are also many more options for remote feedback without utilizing other programs, and the scan features continue to be considerably more robust than competitors. While the app can connect to any application that has print support, it also provides shortcuts to commonly used connectors to save time. Though Canon's PRINT Inkjet/Selphy app closely mirrors the HP print app in terms of its print, scan, and copy capabilities, the software as a whole is not as intuitive and succinct as the HP print app.

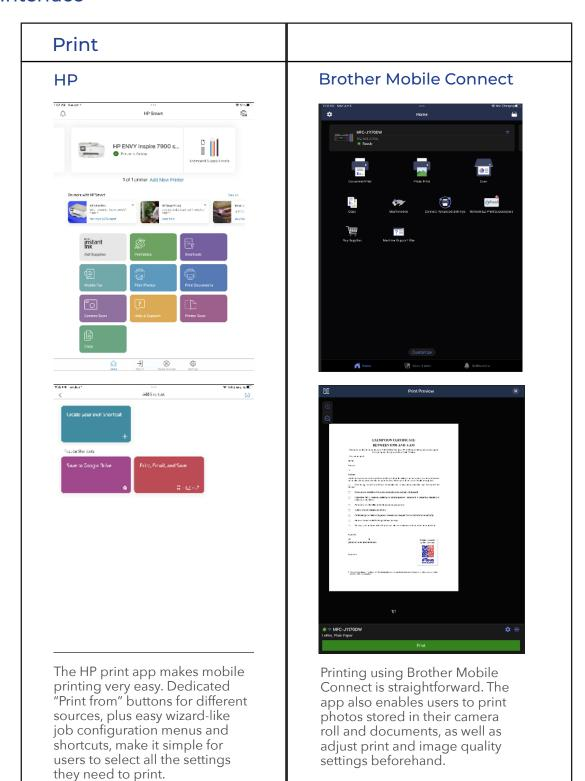
Keypoint Intelligence analysts found the HP print app to be an intuitive and flexible choice for workflows like printing and scanning. While all the apps offer a competent feature set, the HP print app takes it a step further with a stronger feature set and even better usability. The result is the best and easiest to use print app versus the competitors in this test¹.

¹Compared to OEM printing apps for the majority of top-selling, network-capable inkjet/laser printers and all-in-ones for the home and office, priced ≤\$450 USD. Printers selected by market share as reported by IDC Quarterly Hardcopy Peripherals Tracker – Final Historical CYQ1 2023. Claim based on research of printer manufacturer's print apps and Keypoint Intelligence hands-on testing and study commissioned by HP, July 2023. For details, please see: keypointintelligence.com/HPapp



Supporting Test Data

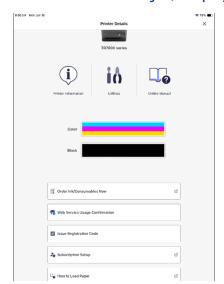
User Interface





Print

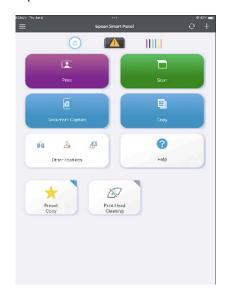
Canon PRINT Inkjet/Selphy





Canon PRINT Inkjet/Selphy offers simple document and photo print mobile procedures, mostly because of its simple feature set. Users can alter the page layout, select the amount of copies to be made, alter the paper size, type, and boarder, and change the orientation.

Epson Smart Panel



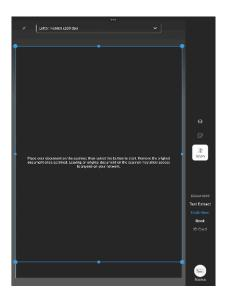



The HP print app makes mobile printing very easy. Dedicated "Print from" buttons for different sources, plus easy wizard-like job configuration menus and shortcuts, make it simple for users to select all the settings they need to print.



Scanning


HP

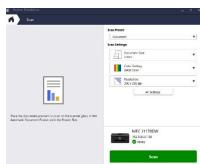




The HP print app employs a simple scanning paradigm, making it easy for users to capture information, be it in paper form or from digital sources. The app enables users to capture documents using their smartphone's camera (images on the camera roll can also be imported) or through an MFP. Dedicated scan to email and cloud buttons streamline scanning processes. Scanning with an MFP is equally simple, as users select the source through a clearly marked scan printer icon. There are many features available after scanning, including tools such as auto orientation and auto heal.

Brother Mobile Connect



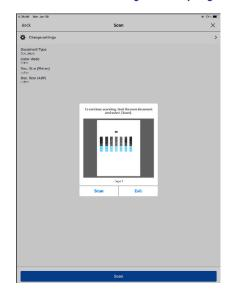


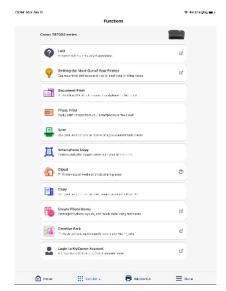
Brother Mobile Connect has limited scan functionality compared to the apps in this group. Users click Scan and then select document size, and resolution, after which they hit Scan. Users can view the document and add/remove pages from the scan once completed. Scan history can be accessed easily, and files can be shared with relative ease.



Scanning

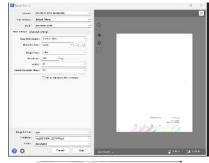
Canon PRINT Inkjet/Selphy





Canon PRINT Inkjet/Selphy offers very simple scanning functionality. Users can select document type, color mode, and document size settings for platen and ADF before scanning. After capture is complete, users can preview the document and route save it as either a JPG or PDF document.

Epson Smart Panel





Epson Smart Panel has two scanning buttons: Scan and Document Capture (capture images using the smartphone's camera or by importing an image from the camera roll). When using Scan mode, users can configure the source (ADF or platen), document size, and image type, and select resolution, brightness, and gamma settings. When scanning is complete, users can save the image in a local folder, in the device's camera roll, or open it in another application on the smartphone. Alternatively, users can route scanned images to Box, Dropbox, Evernote, Google Drive, and Microsoft OneDrive.



Help and Maintenance

HP



The HP print app provides a whole section of the app dedicated to in-depth help and support. Status and printer information on the home screen as well as in-depth details when selecting the printer icon, which can also take users to resources to search online help. Support is available for HP+, HP Smart Advance, HP Instant Ink, as well as printer and connection information, and print, scan, and share functionality. The error messages were accurate and quick to appear when issues were simulated and to resolve when issues were rectified.

Brother Mobile Connect



In order to access any help and support for the Brother Mobile Connect app, users must download a separate app called SupportCentre. This will provide answers on common issues surrounding the Mobile Connect app's functionality. From SupportCentre, users can seek assistance on functionality such as product setup, supplies and accessories, device status, and other methods of help such as user manuals.



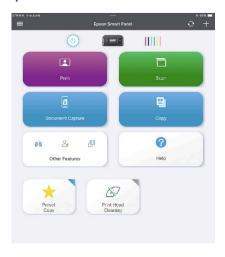
Help and Maintenance

Canon PRINT Inkjet/Selphy



Canon PRINT Inkjet/Selphy provides a Menu for printer and consumables status, as well as printer information for the connected device and pop-up error messages during a paper jam or when the device is out of ink or paper. The app also provides a link to an online manual for further help and support.

Epson Smart Panel



Epson Smart Panel provides status and printer information as well as links to let users search online help. Users can access help functionality via the 'Help' button on the home screen which enables them to access manuals, FAQs, and check supported devices. Users can also perform maintenance tasks such as head cleanings, nozzle checks, or checks for firmware updates. The app is also compatible with Epson Status Monitor 3. Users can also access video help manuals to solve any common errors or problems.



	НР	Brother Mobile Connect	Canon Print Inkjet/ Selphy	Epson Smart Panel
Features Set	Instant Ink Get Supplies Printables Shortcuts Mobile Fax Camera Scan Help and Support Print Photos Print Documents Printer Scan Copy Camera Scan Printer Settings Account Personalize Tiles Estimated Ink Levels	Print (Doc/Photo) Scan Copy App Settings Create Workflow Machine Status Ink Levels Supplies Machine Settings Machine Scan Settings Machine Selection Maintenance Customize Tiles Refresh EZ Print Subscription	Document Print Scan Copy Photo Print Online Manual Subscription Service Registration FAQ Add/Switch Printer Printer Information Privacy Settings Utilities Order Ink/ Consumables Create Park Web Service Usage Confirmation Subscriptions Service Registration Register To Cloud	Print Photos Print Documents Scan Copy Class Help Preset copy Printer Status Ink Levels Print Head Cleaning Customize Home Screen Power On/Off Device
Features Other	Customizable (all can be toggled on or off)	Toggle Machine Models		
Photo Editing Features	Page Size Page Type Page Orientation Layout Fit Fill Rotate Boarder Flip Copies Colour/Mono	Crop Resize Rotate	Media Type Border Extension Color Mode Auto Photo Fix Sharpness Rotate Frame Crop	Access to Class, Creative Print, Fun with Printing, Guest Communication



Scan Features	Batch Photo Document Text Extract* Multi Item* Book* ID Card* Different Paper Types Color Grayscale DPI Resolution Options Auto Enhancements Auto Heal Auto Orientation Preview Option Mobile Fax Auto Full Share Mode (Office 365, Mail etc.) Flatten *Comes with HP Smart Advance subscription	Document Photo Document Size Color Setting Resolution Document Correction Image Quality Feed Control PDF JPEG File Size Share/Save Rotate Crop Filter	Original Size (Letter, A4 etc.) Resolution Share Options Color Mode Custom OCR Stitch ScanGear PDF Editor *Canon IJ Scan Utility used	Photo Scan Photo Scan Document Source Document Size Image Type Resolution Rotate Correct Document Skew Add/Edit Pages After Scan Image Format File Name Preview Multiple File Types (PDF, JPEG, PNG, TIFF etc.) Remove Background Crop Trash Bin
---------------	--	---	---	--



	Orientation	Photo	Paper Size	Paper Source
	Paper Size	Document	Orientation	Document Size
	Paper Type	Сору	Media Type	Orientation
	Output Quality	Media Type	Print Quality	Paper Type
	Copies	Paper Size	Page Layout	Quality
	Duplex Printing	Borderless	Duplex	Color
	Page Range	Color/Mono	Color/Mono	Duplex Printing
	Delivery Mode	Zoom	Number of Copies	Multi Page
	Color Mode	Print Preview	Loading Paper	Copies
	Print Preview	Layout	Image Correction	Quiet Mode
	Collate	Duplex	Presets	Print Preview
	Paper Source	Quality	Share Option	Printing Presets
	Booklet	Selected Pages	'	Reduce/Enlarge
	Page Order	Rotation		Documents
Print	HP Easy Color	Crop		Color Correction
	Privacy Pick Up			Water Remark
	Boarderless Printing			Rotation
	Media Type			Bidirectional Printing
	Input Tray			Mirror Image
	Cloud Services			Maintenance
	Email			Input Tray
	Mobile Fax			Media Type
				Printing Range
	Presets			Print Date
	Factory			
	General			
	Duplex			
	Photo			



Connectors	Any application with print support	Google Drive Dropbox OneDrive SharePoint OneNote Email iCloud Facebook Story	Dropbox Google Drive Google Photo Google Classroom Number Place Evernote Facebook Messenger OneDrive Instagram Box Image.Canon	Any application with print support
Remote Information Available	Load Paper Cover Open Tray Open Paper Jam Paper Level Ink Level Custom Media Mopria Certified Status IP Address Printer Name/Model	Printing Status Cover Open Ink Indicator Paper Tray Paper Status Paper Jam Machine Information	Cover Open Paper Status Ink Levels Paper Jam Ink Missing	Paper Status Ink Levels Maintenance Box Life Error Message Board Buy Supplies Paper Jam

About Keypoint Intelligence

For over 60 years, clients in the digital imaging industry have relied on <u>Keypoint Intelligence</u> for independent hands-on testing, lab data, and extensive market research to drive their product and sales success. Keypoint Intelligence has been recognized as the industry's most trusted resource for unbiased information, analysis, and awards due to decades of analyst experience. Customers have harnessed this mission-critical knowledge for strategic decision-making, daily sales enablement, and operational excellence to improve business goals and increase bottom lines. With a central focus on clients, Keypoint Intelligence continues to evolve as the industry changes by expanding offerings and updating methods, while intimately understanding and serving manufacturers', channels', and their customers' transformation in the digital printing and imaging sector.

For more information on Keypoint Intelligence, please call (973) 797-2100, visit <u>keypointintelligence.com</u>, or email <u>info@keypointintelligence.com</u>.